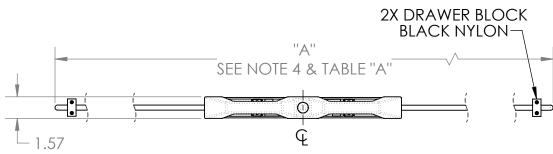
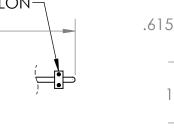


EXPLODED VIEW





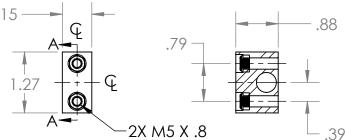


TABLE "A"

PART NUMBER	DIM "A"
WH61-17221-63	63.50"
WH61-17221-80	80.00"

DRAWER BLOCK SCALE 1:2 SECTION A-A SCALE 1:2

NOTES:

- 1. ALL ANGLES/BENDS ARE 90° UNLESS NOTED.
- 2. DIMENSIONS ARE REFERENCE ONLY.
- 3. DO NOT DISASSEMBLE RODS.
- 4. ROD IS SHIPPED AT DIMENSION SHOWN, MAY NEED TO BE CUT TO FIT BY CUSTOMER FOR SPECIFIC APPLICATIONS. APPLY FULL RADIUS ON ENDS AFTER CUTTINGS.
- 5. PARTS ARE SYMMETRICAL ABOUT ${\sf G}$.



DESCRIPTION:	Weight
NON-LOCKING SLAM LATCH HANDLE	1.3 LBS
Part Number:	REV

WH61-17221-XX

PROPRIETARY NOTICE: THIS DRAWING IS EXCLUSIVELY THE PROPERTY OF HANSEN INTERNATIONAL INC. AND SHALL NOT BE COPIED OR PASSED ON TO A THIRD PARTY WITHOUT OUR PRIOR WRITTEN APPROVAL. WE WILL RETAIN ALL RIGHTS FOR PATENT ISSUE OR REGISTRATION OF DESIGN.

©2020 Hansen International, Inc.